REVISIONS				
ZONE	LTR	DESCRIPTION	DATE	APPROVED

BATTERY TRAY
NOT SHOWN IN
THE TOP VIEW

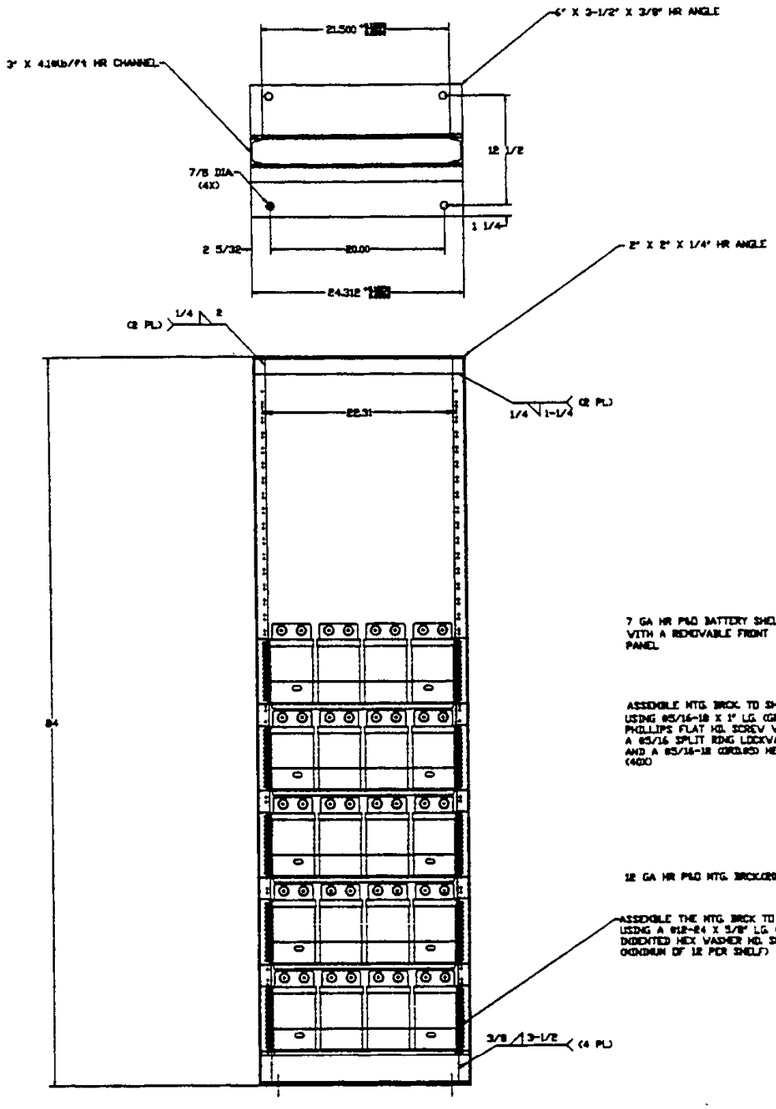

FRONT VIEW

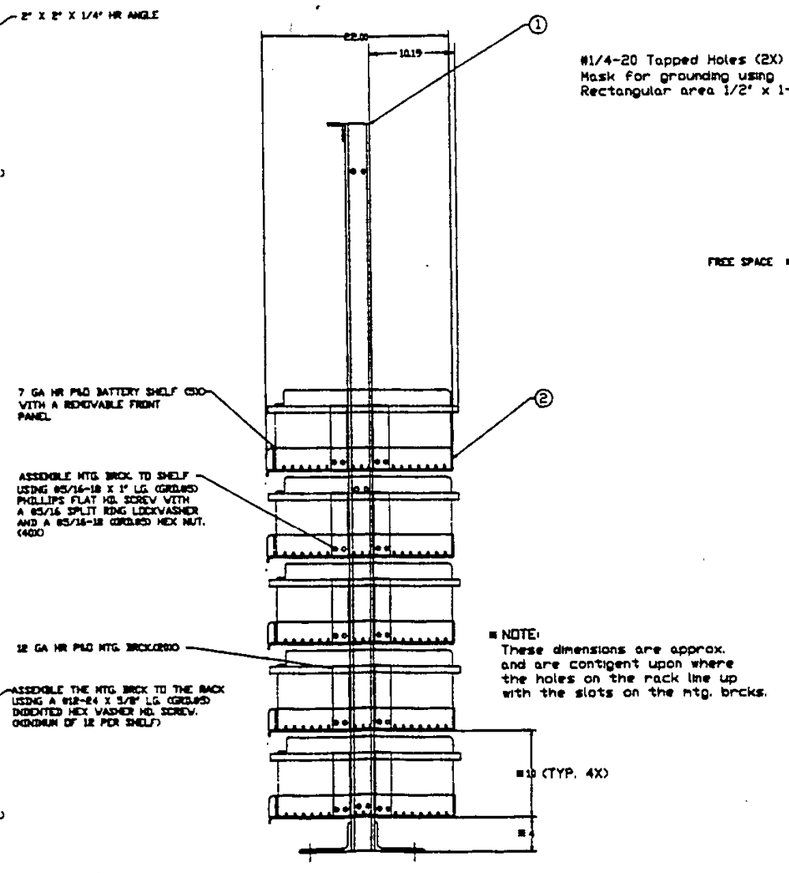

NOTE:
These dimensions are approx. and are contigent upon where the holes on the rack line up with the slots on the mtg. brcks.

RIGHT SIDE VIEW

DETAIL A

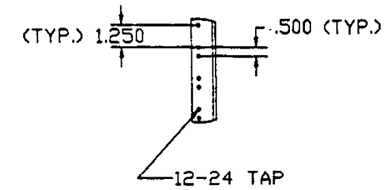

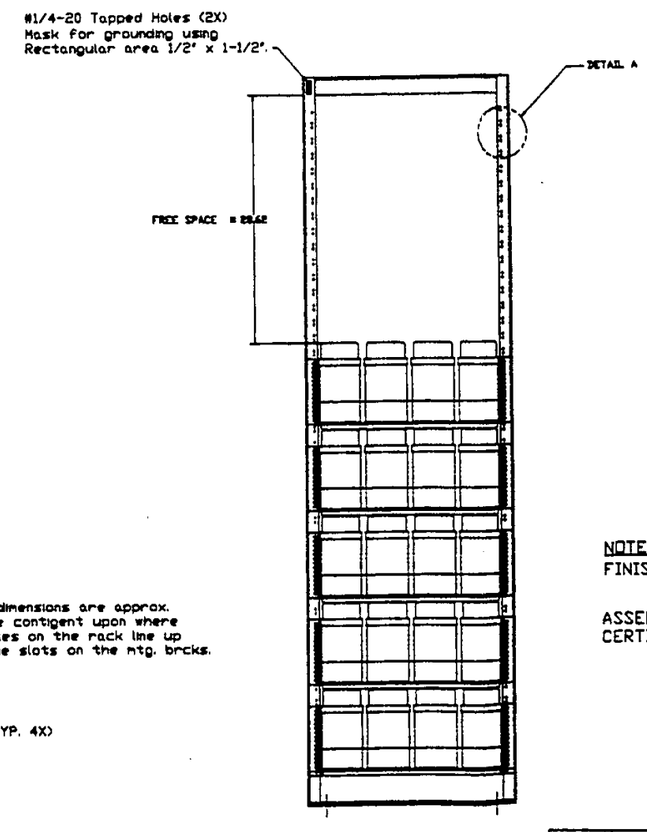

REAR VIEW

NOTES:
FINISH-EPOXY POWDER, ASA 61 GREY

ASSEMBLY IS QUALIFIED AND
CERTIFIED FOR UBC SEISMIC ZONE 0

THIS DOCUMENT CONTAINS PROPRIETARY DATA OF SMFI AND JCI. NO DISCLOSURE, REPRODUCTION, OR USE OF ANY PART THEREOF MAY BE MADE WITHOUT WRITTEN PERMISSION. THIS IS A CAD GENERATED DRAWING. NO MANUAL CHANGES ALLOWED.

BILL OF MATERIALS

QTY	ITEM	PART NUMBER	DESCRIPTION
5	2	RR7-3	Z-0(TEL12-105)BATT. SHELF ASSY.
1	1	SBT-105	RELAY RACK ASSY.

CONTR.	JOHNSON CONTROLS, INC. SPECIALTY BATTERY
DRAWN RVG 5/28/97	Z-0 FIXED SHELF, RELAY RACK SYSTEM ASSEMBLY - 5 TIER
CHECKED	
APPROVED	
APPROVED	
DSGN ACT APPVL	SIZE D / CODE IDENT NO. / DRAWING NO. SBRR-5T / REV. -
GOVT ACT APPVL	SCALE: NONE / SHEET 1 OF 1

UNLESS OTHERWISE SPECIFIED DIMENSIONS ARE IN INCHES
TOLERANCES FRACTIONS ±1/16
ANGLES ± 1 DEG
2 PLACE DECIMALS ± .010
3 PLACE DECIMALS ± .005

MATERIAL: AS NOTED

FINISH: AS NOTED

NEXT ASSY	USED ON
APPLICATION	