REVISIONS				
ZONE	LTR	DESCRIPTION	DATE	APPROVED

BATTERY TRAY
NOT SHOWN IN
THE TOP VIEW

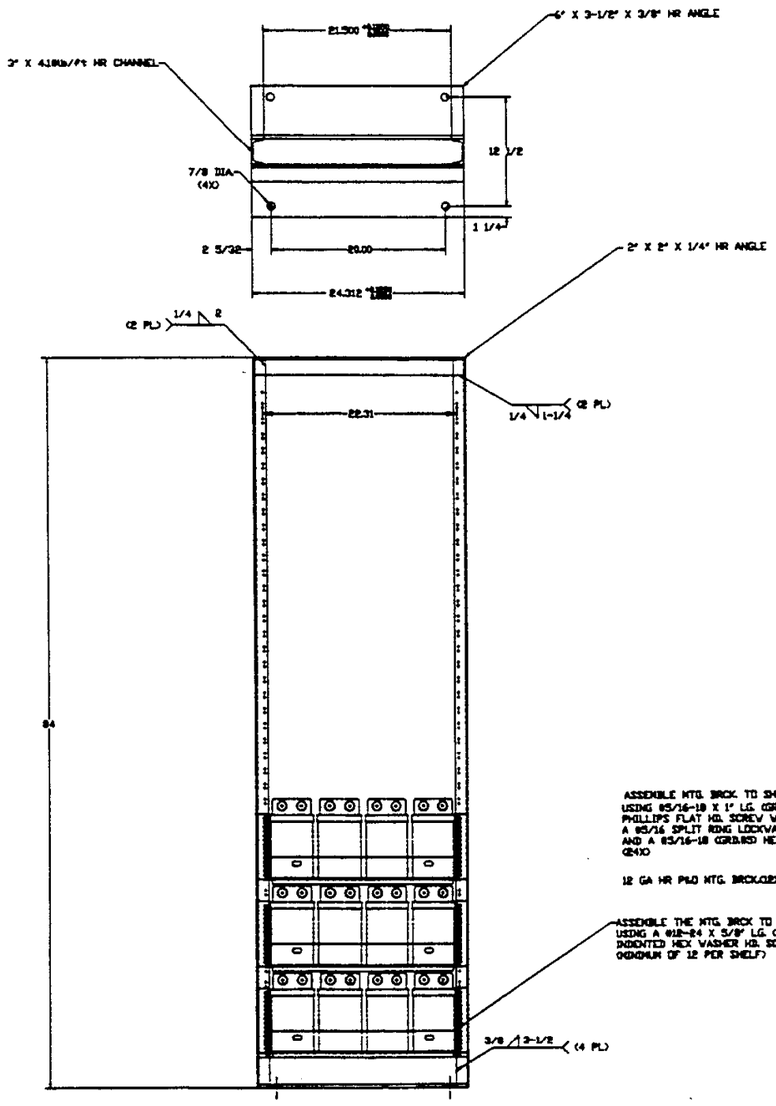

FRONT VIEW

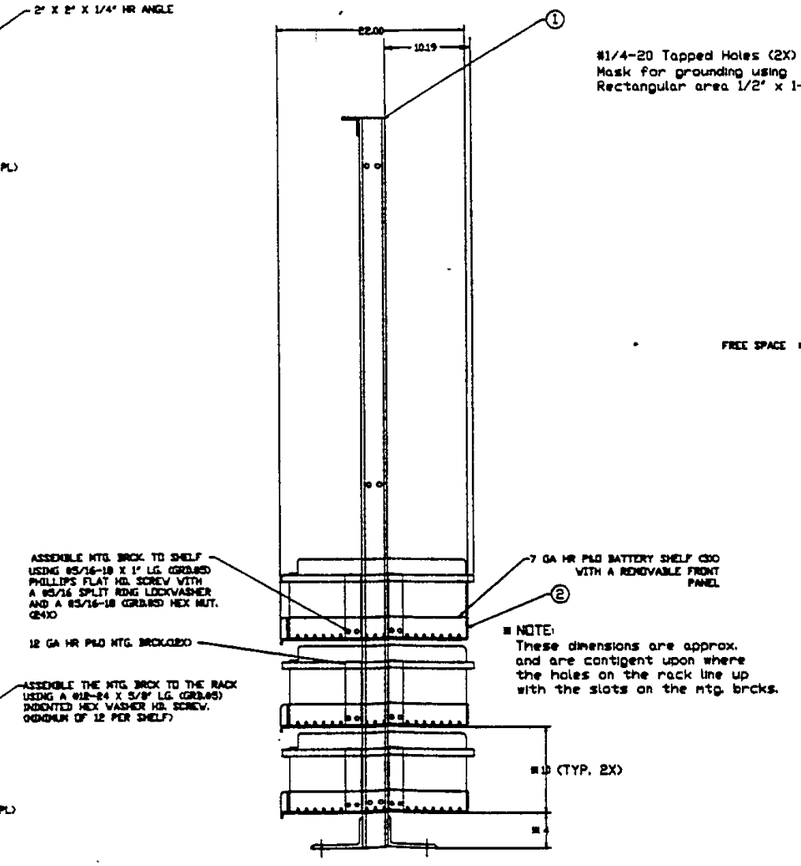

RIGHT SIDE VIEW

DETAIL A

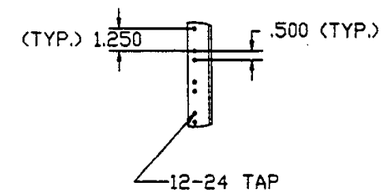

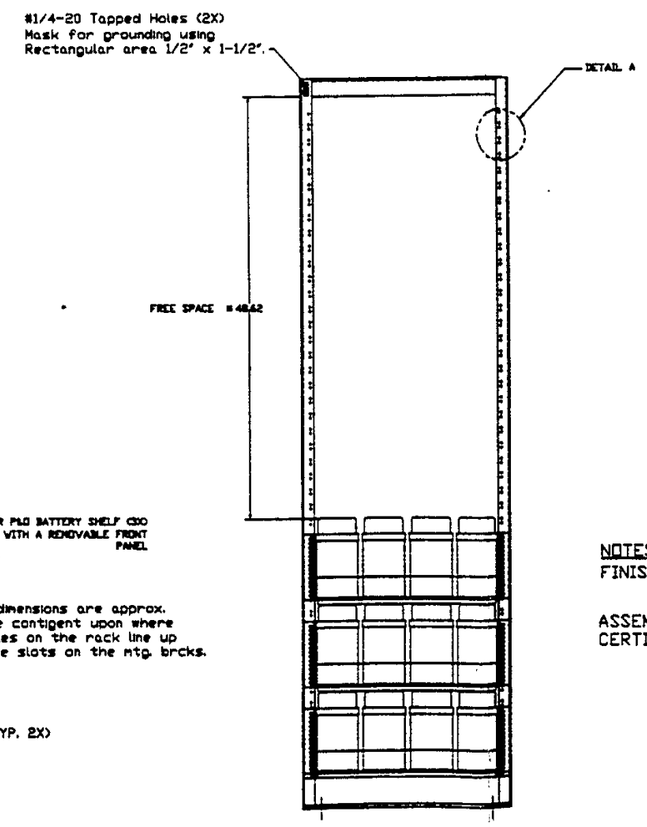

REAR VIEW

NOTES:
FINISH-EPOXY POWDER, ASA 61 GREY

ASSEMBLY IS QUALIFIED AND
CERTIFIED FOR UBC SEISMIC ZONE 0

THIS DOCUMENT CONTAINS PROPRIETARY DATA OF SMFI AND JCI. NO DISCLOSURE, REPRODUCTION, OR USE OF ANY PART THEREOF MAY BE MADE WITHOUT WRITTEN PERMISSION. THIS IS A CAD GENERATED DRAWING. NO MANUAL CHANGES ALLOWED.

BILL OF MATERIALS

QTY	ITEM	PART NUMBER	DESCRIPTION
3	2	RR7-3	Z-0(TEL12-105)BATT. SHELF ASSY.
1	1	SBT-105	RELAY RACK ASSY.

NEXT ASS'Y	USED ON
APPLICATION	

UNLESS OTHERWISE SPECIFIED DIMENSIONS ARE IN INCHES
TOLERANCES: FRACTIONS ±1/16
ANGLES ± 1.00°
2 PLACE DECIMALS ± .02
3 PLACE DECIMALS ± .005

MATERIAL: AS NOTED

FINISH: AS NOTED

CONTR.
DRAWN RVG 5/20/97
CHECKED
APPROVED
APPROVED
DSGN ACT APPVL
GOV'T ACT APPVL

JOHNSON CONTROLS, INC.
SPECIALTY BATTERY

Z-0 FIXED SHELF, RELAY RACK
SYSTEM ASSEMBLY - 3 TIER

SIZE	CODE IDENT NO.	DRAWING NO.	REV.
D		SBRR-3T	-

SCALE: NONE SHEET 1 OF 1